MODEL DETAILS



KVIK

Living/ Dining room system Beech heartw.

with brushed surface

valid from 01.01.2020









Tel: 610/251-2120

Tel: 800/343-0042

Fax: 610/251-2290

Planum, Inc

Swedesford Corporate Center 619 B Swedesford Road

Frazer, PA 19355

email info@planumfurniture.com visit us planumfurniture.com

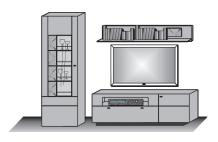


Combi no. 20 application end grain timber Combination consisting of:

1 x 0071 1 x 8151 1 x 3182 1 x 2161

Size W/H/D in cm 269 / 208 / 44/24

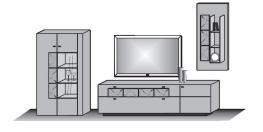
Extras	Art. no.
concealed lighting	9813
lighting for niche	9611
panel lighting	9711



Combi no. 22 application **end grain timber** Combination consisting of:

1 x 8161 1 x 8181 1 x 3216 1 x 5061

Size W/H/D in cm	330 / 204 / 44/22
SIZE W/II/D III CIII	330 / 204 / 44/22



Extras	Art. no.
concealed lighting	9812
panel lighting	9621

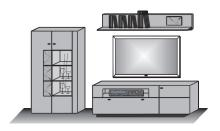
Combi no. 24

application **end grain timber**Combination consisting of:

1 x 8161 1 x 8151 1 x 3182 1 x 2161

Size W/H/D in cm 288 / 185 / 44/24

Extras	Art. no.
concealed lighting	9812
lighting for niche	9611
panel lighting	9711

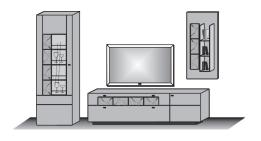


Combi no. 26

application **end grain timber** Combination consisting of:

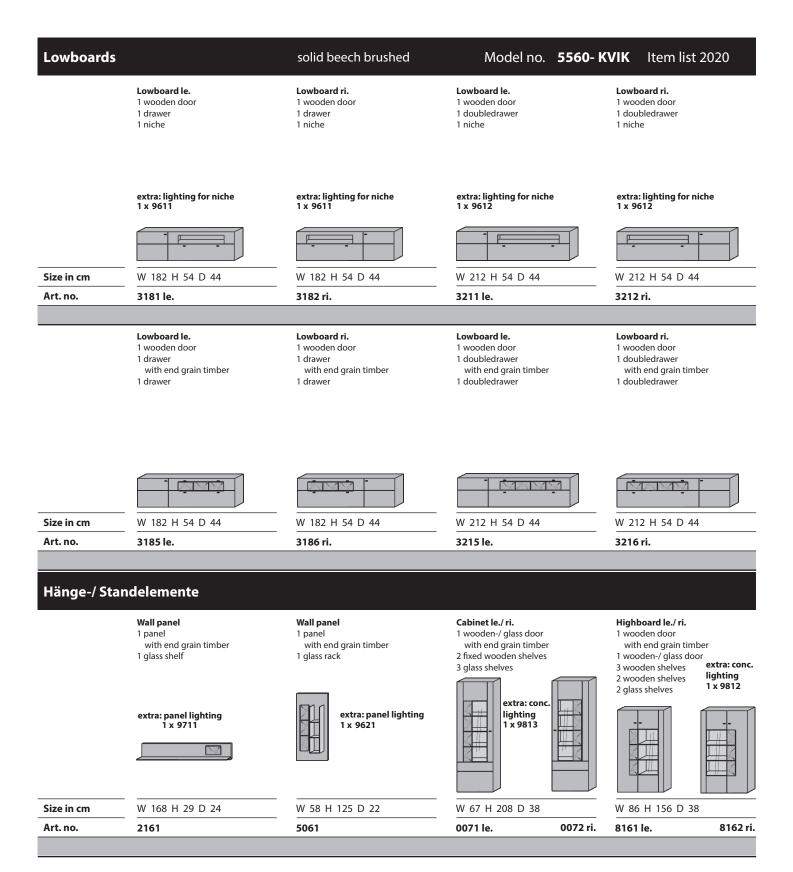
1 x 0071 1 x 8181 1 x 3216 1 x 5061

Size W/H/D in cm 311 / 208 / 44/24



Extras	Art. no.
concealed lighting	9813
panel lighting	9621





Do you need more information, pictures, videos? Visit our homepage: www.moebel-hartmann.com

Sideboard

1 wooden door 1 drawer

with end grain timber

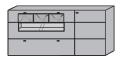
1 drawer

1 wooden flap with glass

2 fixed wooden shelves

1 wooden shelf

extra: conc. lighting 1 x 9613



Size in cm Art. no.

W 182 H 80 D 44

4181

plinth anthracite 8151 for items: 3182 3181 3185 3186 4181

8181 for items: 3211 3212 3215 3216 **supports anthracite**For items:

3181 3182 3185 3816 3211 3212 3216

3215 4181



W 152/181 H 8 D 38

8151 8181 Juyy.

W 12 H 13 D 41

1045



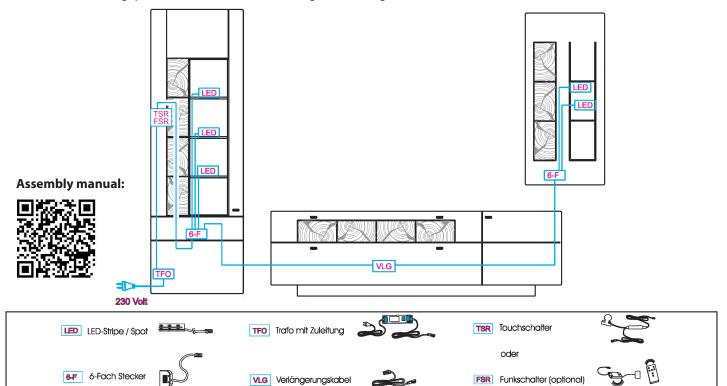




Standard-Verkabelungsschema

Beispiel Vorschlagskombination V26

Weitere Verkabelungspläne finden Sie in den Montageanweisungen



Sonderfall

Size in cm

Art. no.

A: Stromzuleitung unter Putz: Trafo muss bauseits an 230V angeklemmt werden

B: Stromleitung unter Putz per Wandschalter bauseitig geschaltet: Trafo muss bauseits an 230V angeklemmt werden. Touch- oder Funkschalter können entfallen

4-channel remote control with 1 receiver

- for controlling up to 4 channels (secondary)
- Different dimming of the individual channels possible.
- 1 transformator possible (max 30 W)

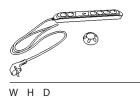


Н D

0125

Multiple socket

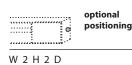
manual or pedal radio control 2 sockets with steady current/ 4 sockets to be switched



0130

Touch switch

The touch switch serves as on-off switch for the lighting, but it has no dimmer. (If a dimmer is requested please see item no. 0125). For separate switching further touch switches can be ordered at extra



0140

Touch switch

To every order with lighting a touch switch is added without charge. All items have to be connected by



Additional receiver for remote control 0125

necessary for:

- Exceeding the transformer load (max 30 W)
- spatial separation of the elements to be chopped, if they should or can not be connected with a cable.



Size in cm

0116 Art. no.

lighting for niche 4,56 Watt

For items: 3181 3182

This luminaire contains built in LED-lamps that cannot be changed. Energy efficiency category A+ Klebe 100094039, 32.878.010ww

lighting for niche 6 Watt

For items: 3211 3212

This luminaire contains built in LED-lamps that cannot be changed. Energy efficiency category A+ Klebe 100094040, 32.878.020ww

concealed lighting 5,28 Watt

For items: 4181

This luminaire contains built in LED-lamps that cannot be changed. Energy efficiency category A+ Klebe 100094041, 32.878.030ww

panel lighting 11,04 Watt

For item: 5061

This luminaire contains built in LED-lamps that cannot be changed. Energy efficiency category A+ Klebe 100095120, 32.879.203ww

Size in cm W 100

Art. no.

W 130 9612

W 115

9613



H 115

9621

panel lighting 7,68 Watt

For item: 2161

9611

This luminaire contains built in LED-lamps that cannot be changed. Energy efficiency category A+ Klebe 100094075, 32.865.023ww

concealed lighting 7,68 Watt

For items: 8161 8162

This luminaire contains built in LED-lamps that cannot be changed. Energy efficiency category A++ Klebe 500193201, 32.880.016ww

concealed lighting 17,28 Watt

For items: 0071 0072

This luminaire contains built in LED-lamps that cannot be changed. Energy efficiency category A+ Klebe 500193200, 32.860.026ww

Please find the suitable energy efficiency labels at our homepage.

MUNUMUNIA

Size in cm W 160

Art. no. 9711

9812

W 45

W 63

9813

Coffee tables

Coffee table

Care advices:





type of wood	article no.	Size in cm

